2024 DRAFT Operating and Capital Budget

November 8, 2023



Presentation Overview



Budget Development

Policing in Ottawa

2024 Budget Highlights

Budget Proposal

Next Steps

BUDGET DEVELOPMENT







That
thePrepare the 2024 Draft Operating and Capital
Budgets based on the following:Ottawa
Police
Service:> 2.5% tax increase; and
> expected assessment growth
of 1.5%

Approve the 2024 budget review and approval timetable

Budget Recommendations



Receive and table the Ottawa Police Service 2024 Draft Operating That the and Capital Budget. Ottawa Police Approve the Ottawa Police Service 2024 Draft Operating and Capital Budget at the Board meeting on November 27th, 2023. Services **Board**: Approve the delegation of authority to the Chief of Police to execute and administer the 2024 Fleet Replacement Program, up to a maximum of \$4.8 million. Approve the delegation of authority to the Chief of Police to execute and administer the 2024 Conducted Energy Weapon (CEW) Program, up to a maximum of \$1.33M.

Strategic Alignment

POLICE

Board's Draft Strategic Plan:

- Build Trust Through Strong Partnerships
- Enhance Community Safety
- Advance and Support a Resilient Thriving Membership
- EDI Strengthen our Commitment to Human Rights

Budget Approach




- Guided by community and member input
- Designed to deliver on Board's Strategic Plan and build public trust
- Addresses current and future needs of policing with staged investments
- Prioritizes long-term Operational Stability
- Customizes community policing to address local needs
- Advances equity and human rights

Budget Consultation and Inputs

- POLICE
- Comprehensive engagement, research and informationgathering approaches from diverse perspectives in multiple languages and platforms
- Chair and Chief one-on-ones with community/councillors/members
- Community engagement through meetings, conversations, feedback surveys and other info gathering
- Additional outreach included meetings with community leaders/residents by Deputy Chiefs, Superintendents, Strategic Partnerships & Engagement, NRTs
- Internal member engagement through direct conversations, survey, and other feedback tools
- Summary of key statistics and benchmarks
- Scan of our current environment/best practices



Key Identified Feedback



- **Key Operational Issues:** Traffic, Violence Against Women, Gun Violence, Hate Crimes, Youth, Operational Readiness (for all hazards, disasters, climate change, demonstrations).
- **Rural vs Suburban vs Urban:** One size does not fit all. Need a tailored/collaborative approach to encourage community engagement.
- **Trust Matters:** Build better relationships with marginalized, vulnerable communities and partners. Continue to work with partners (CEC, PIA, Guiding Council, United for All, Ottawa Aboriginal Coalition). We need to work on trust within OPS membership.
- **Developing New Models:** Specific need to develop new approaches to social issues, mental health and addictions, homelessness, and service to other vulnerable populations.



POLICING IN OTTAWA

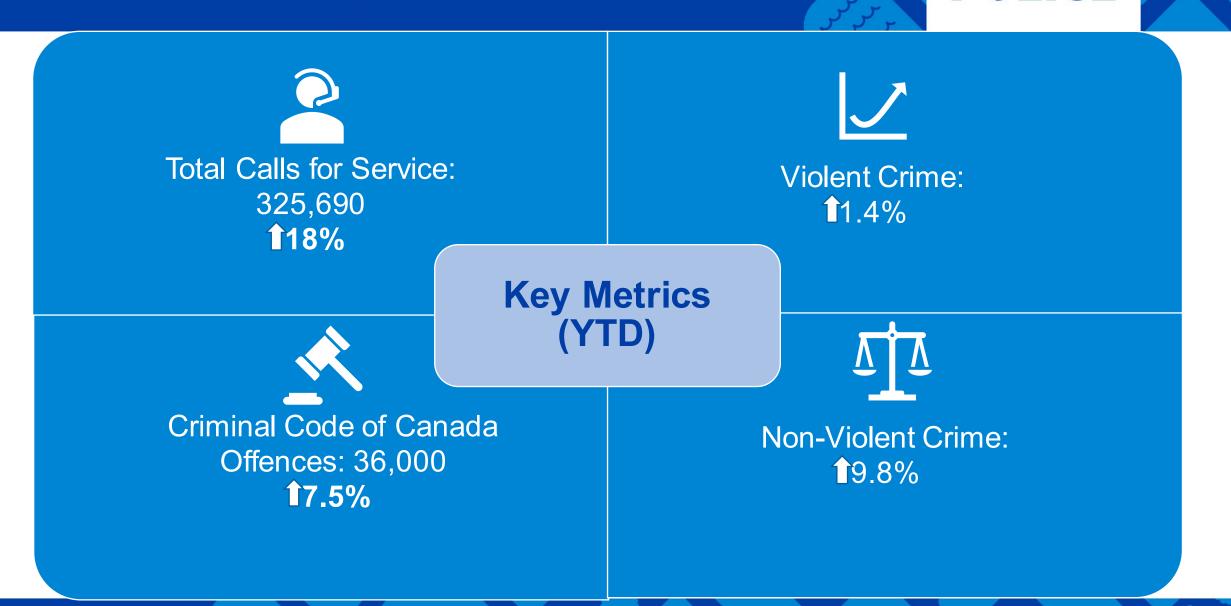








11

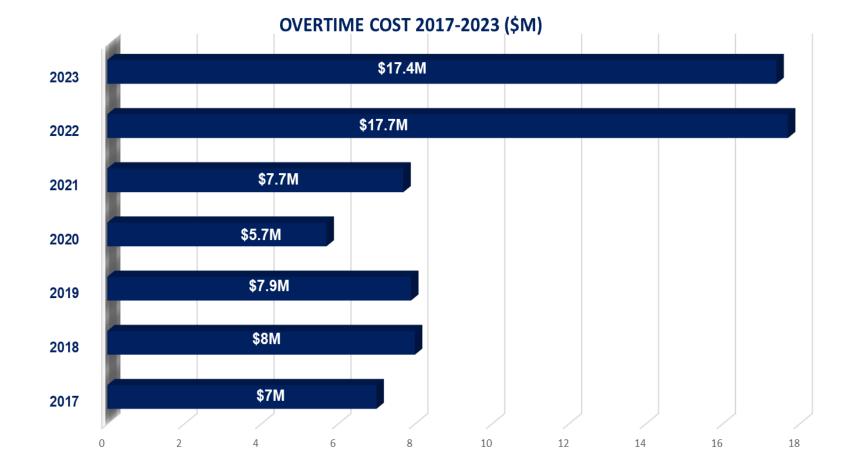


POLICE



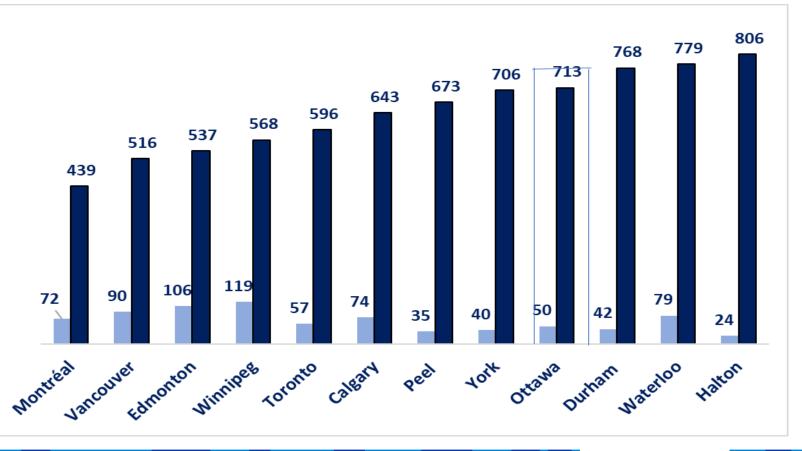
ANNUAL GROWTH 2012-2024 (AVG 16/Yr)

Year	Growth
2012	0
2013	0
2014	0
2015	0
2016	25
2017	25
2018	25
2019	30
2020	30
2021	30
2022	0
2023	25
2024	25



- Population per police member is among the highest in Canada
 - 9th highest of the 12 biggest services in Canada
- Population growth is outpacing OPS growth

Population to Police Officer Crime Severity Index





The OPS proportion of City's budget is declining:

- OPS annual budget adheres to City Council and Police Services Board directions
- The percentage share has reduced from a recent high of 9.7% in 2017 to 8.9% in 2023 and 2024
- Within the province of Ontario, the OPS tax increase in 2024 is projected to be the lowest amongst all Services

The OPS continues efficiency efforts:

- Over \$27M in permanent, base budget efficiencies have been found since 2012
- The 2024 efficiency target is projected to be \$2.6M

POLICE

9.70% 9.50% - 9.50% - 9.50% - 9.40% 9.20% 8.90% 2018 2020 2021 2023 2017 2019 2022 Efficiencies (\$) Year 2012 1,385,700 2013 1.621.300 2014 2,862,200 2015 2,088,600 2016 2,044,300 2017 2,000,000 2018 600,000 2019 2,499,000 2020 2,200,000 2021 2,722,000 2022 7,050,000 2023 520,000 **Total** \$ 27,593,100

OPS % OF CITY'S BUDGET



2024 BUDGET HIGHLIGHTS





2024 Budget Highlights

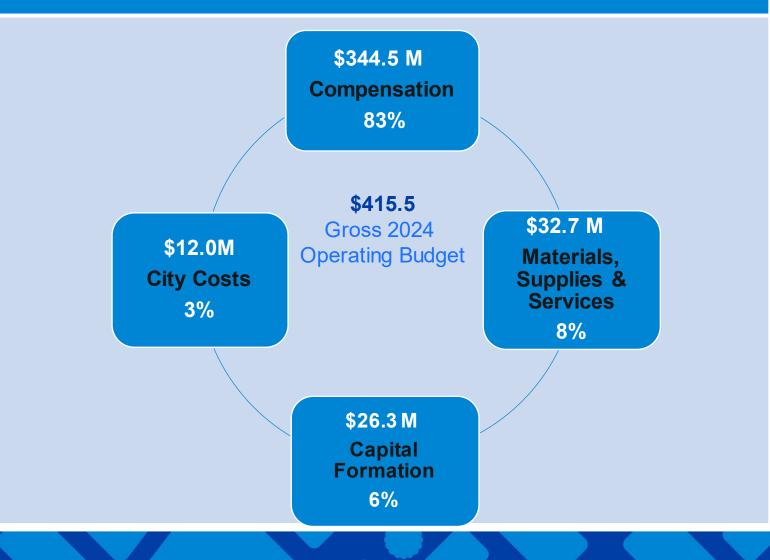


- 2024 DRAFT Budget aligns with the Board's Directions, Strategy, and Community Feedback:
 - The Staff Stabilization Strategy
 - Planning for the transition to a new District Model
 - Rollout of DEIMS and the body worn camera pilot
 - Growth of the Cyber Crime Unit and opening a Byward Market Neighbourhood Operations Centre
 - Continued delivery on FSP commitments including the South Facility
 - Advances
 - Equity, diversity and inclusion Human Rights (DRIVE2, RIBD)
 - Wellness of members
 - Cyber security and business continuity

2024 Budget Highlights



2024 Draft Operating Budget





BUDGET PROPOSAL





2024 Budget Proposal



	2024 Draft Budget
Budget increase	\$13.4 M
Net Operating Budget	\$372.4 M
Assessment Growth – 1.5%	\$5.0 M
Police Tax Rate increase – 2.5%	\$8.4 M
Estimated tax increase on average urban household	\$17
Estimated 2024 Police Costs for average urban household	\$697

2024 Draft Operating Budget



Budget Changes	(\$M)
Maintain services	\$ 13.3
Inflation & Negotiated Contract Settlements	
Staffing Stabilization Plan	
FTE Growth	3.2
 27 additional resources (7 sworn and 20 civilian) 	
New Services	-
Efficiencies	(2.6)
User fees and revenues	<u>(0.5)</u>
Budget increase	\$ 13.4
Funded by:	
Assessment Growth (1.5%)	\$ 5.0
Police Tax Rate increase (\$)	\$ 8.4
Police Tax Rate increase (%)	2.5%

2024 Draft Operating Budget

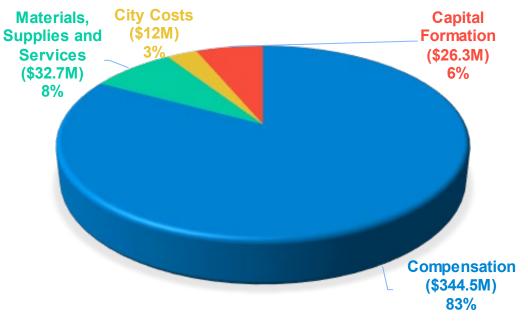


Police Tax Levy Increase

Gross Operating Budget	\$415.5M
Recovery Allocations	(\$5.0M)
Gross Operating Budget (less	\$410.5M
recovery allocations)	ψ+10.011
Revenue	(\$38.1M)
Net Operating Budget	\$372.4M



GROSS BUDGET BREAKDOWN

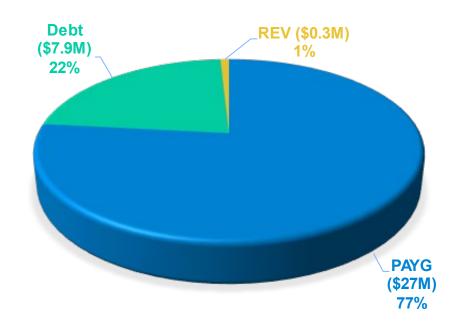




2024 Capital Budget – \$35.2 M



Capital Project	Total Cost (\$M)	
Renewal of Assets		
Fleet Program	\$	4.8
IT Infrastructure		4.3
Lifecycle of Specialized Assets		3.9
IT Telecommunication		3.3
Facility Lifecycle		2.6
Subtotal	\$	18.9
Growth & Strategic Initiatives		
South Facility	\$	13.9
Growth		1.2
Facility & Security Initiatives		1.2
Subtotal	\$	16.3
Total	\$	35.2



2024 to 2033 Capital Budget Forecast - \$231.7 Million



Category	Total cost (\$M)
Renewal of Assets	\$193.0
Growth	\$13.9
Strategic Initiatives	\$24.7
Total	\$231.7




Forecast 2025-2027



Budget Changes (\$M)	Forecast 2025	Forecast 2026	Forecast 2027
Maintain services	\$ 18.9	\$ 16.8	\$ 17.0
FTE Growth	3.1	3.5	4.2
New Services	4.0	2.4	2.5
Efficiencies	(1.0)	(1.0)	(1.0)
User fees and revenues	(0.2)	(0.2)	<u>(0.2)</u>
Operating Budget Increase	\$ 24.8	\$ 21.5	\$ 22.5
Assessment Growth (1.5%)	\$5.2	\$5.5	\$5.9
Police Tax Rate increase (\$)	\$19.6	\$16.0	\$16.6
Police Tax Rate increase (%)	5.6%	4.3%	4.2%

BUDGET TIMETABLE





Next Steps



Activity	Date
Budget Tabling	November 8
Board Consultation	November 8 to 27
Finance and Audit Committee	November 17
Board Delegations & Approval	November 27
City Council Approval	December 6





Thank You

Questions?



SERVICE DE POLICE D'OTTAWA OTTAWA POLICE SERVICE

Un partenaire fiable de la sécurité communautaire A Trusted Partner in Community Safety



Community Feedback



- We have heard from our community members that they want to be engaged in our policing strategy.
- We welcome and value opportunities for collaborative discussions that provide meaningful feedback on the OPS 2024 Budget

Engagement	Date
OPS Draft Budget Feedback Survey - https://www.ottawapolice.ca/en/who-we-are/budget.aspx	November 8 - 26
City Councillor Budget Briefings	Ongoing
Outreach initiatives with Indigenous, racialized, marginalized community stakeholders and diverse community groups	November 8 - 27
Finance and Audit Committee	November 17