

2023 DRAFT Operating and Capital Budget

February 1, 2023

#### **Presentation Overview**



**Budget Directions and Recommendations** 

Policing in Ottawa

2023 Budget Highlights

**Priorities and Investments** 

**Budget Proposal** 

Community Feedback and Timetable

#### BUDGET DIRECTIONS AND RECOMMENDATIONS





#### **PSB Budget Directions - January 23, 2023**



Prepare the 2023 Draft Operating and Capital Budgets based on the following:

2.5% tax increase; and

That the Ottawa Police Service:

expected assessment growth of 2.2%

Approve the 2023 budget review and approval timetable



Receive and table the Ottawa Police Service 2023 Draft Operating and Capital Budget

That the Ottawa Police Services Board: Approve the Ottawa Police Service 2023 Draft Operating and Capital Budget at the Board meeting on February 27<sup>th</sup>, 2023

Approve the delegation of authority to the Chief of Police to execute and administer the 2023 Fleet Replacement Program, up to a maximum of \$5.2 million on February 27<sup>th</sup>, 2023

#### **Board Strategic Priorities**



- Make meaningful progress on Equity, Diversity and Inclusion
- Advance Community Safety and Well-being
- Modernize of Policing Services
- Support the health, safety and wellness of our members


#### **Advancing Board Strategic Plan**

- Building trust in Police
- Ongoing Community Engagement
- Priority areas:
  - Equity, Diversity and Inclusion
  - Guns and Gangs
  - Violence Against Women
  - New approach to demonstrations and large events
  - Hate Crime Unit
  - Outreach Recruitment
  - Neighbourhood policing, ByWard Market
- Multiple Strategic Projects:
  - Call Referral
  - Safe Workplace Program
  - Digital information management system (DIMS)
  - Data Analytics
  - South Facility

**OTTAWA** 

POLICE

#### POLICING IN OTTAWA





## POLICE

#### **External Factors**

Committed community and social service partners

Social and economic impacts of a global pandemic

Inadequate and limited support for mental health, addictions & housing security

Declining public trust in policing

Advances in technology

**Increased demands** (cyber crime, calls for service, road safety, hate crimes, violence against women, opioid crisis)

Impacts of protests and demonstrations

#### **Internal Factors**

Dedicated membership committed to community safety

Over-tasked police service members

Ensuring a respectful and safe workplace

Vacancy rates

Diversity hiring

Aging infrastructure

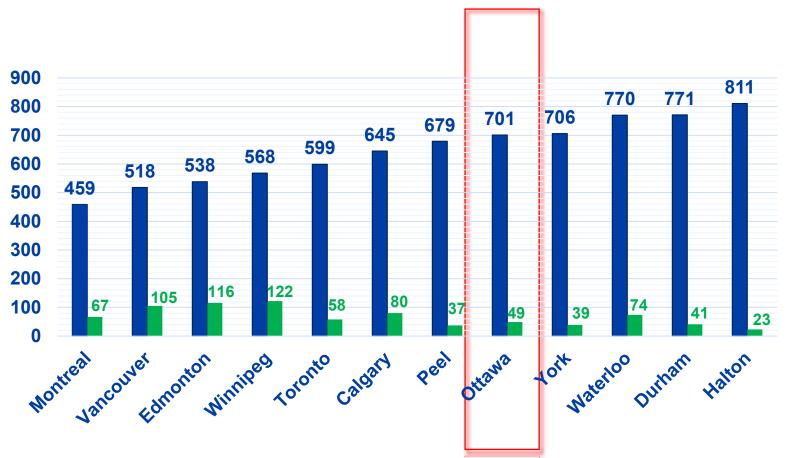


- Ottawa is the largest municipality land wise
- Covers 2778 square kilometers
- More than 80% rural, with more farmlands than any other city in Canada
- Need for service delivery and capital infrastructure models to support both urban and rural needs:
  - Appropriate geographical facilities allocation, specialized equipment
  - Staffing and deployment pressures
  - Increased vehicle, fuel and maintenance costs
- Rapidly diversifying with 26% of residents being immigrants



- Population per police member is among the lowest in Canada
  - 8<sup>th</sup> out of 12 biggest services in Canada
- Population growth is outpacing OPS growth
- Crime severity index was down to 49 in 2021, after consecutive increases between 2014 to 2019 from 45 to 58

## Population per Police Member, 2021 Crime Severity Index (CSI), 2021



POLICE

11

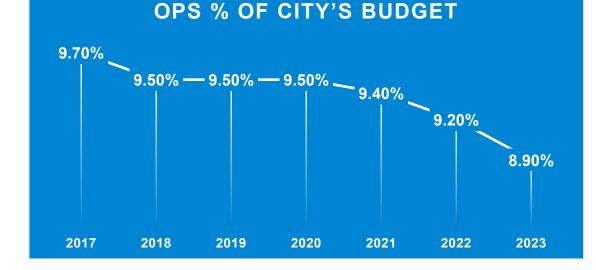
## POLICE

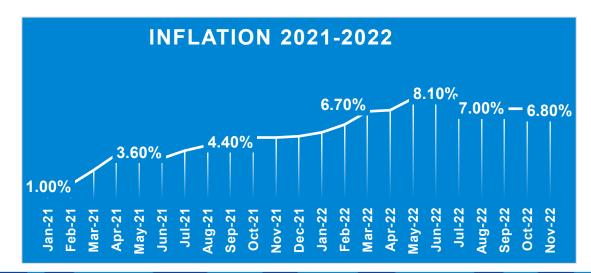
#### **OPS proportion of City's budget is declining:**

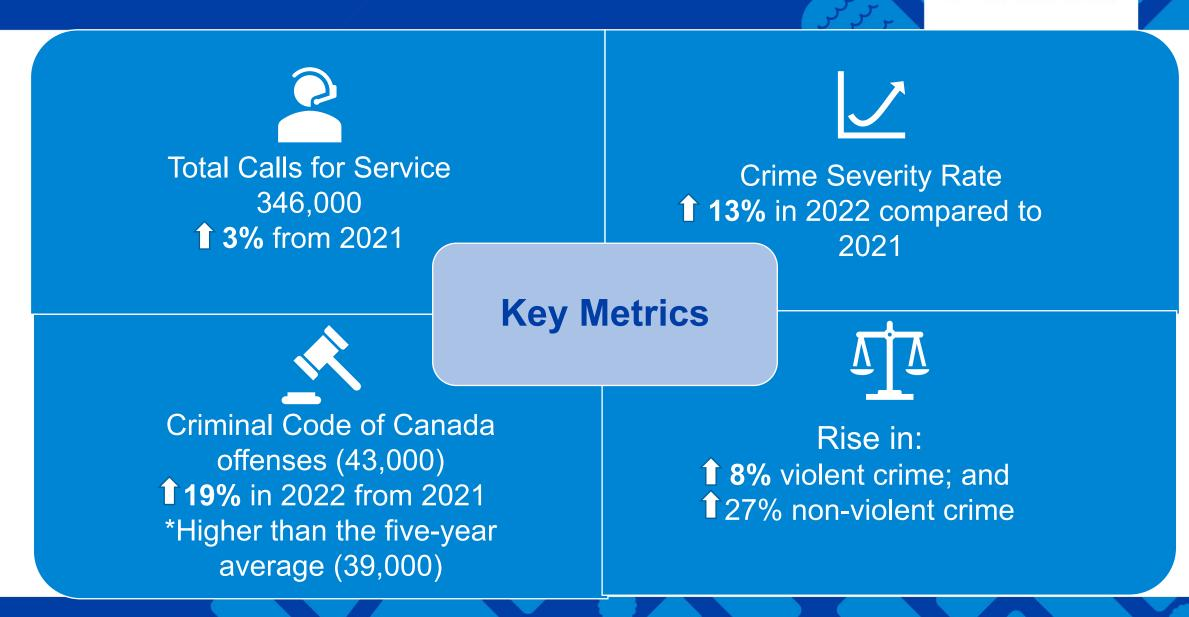
- OPS annual budget adheres to City Council and Police Services Board directions
- In 2022, OPS Budget of \$385M represented 9.2% of the total City budget
- The percentage share has reduced from 9.7% in 2017 to 9.2% in 2022
- This is expected to continue to decrease to 8.9% in 2023

#### **Rising inflation pressures:**

- In 2022, inflationary pressures totaled \$2.8 million, \$1.1M more than the previous year
- Inflationary pressures largely resulted from capital asset lifecycle management, fuel and regular building operations







**OTTAWA** 

POLICE



#### **Events, Demonstrations & Protests**

- As the nation's capital, Ottawa has experienced an unprecedented number of protests, special events and demonstrations with an unsettling rise in right-wing extremism and large-scale protests
- In 2022 alone, OPS managed over 800 public events, demonstrations and protests with a significant increase in complexity and community expectations
- These events are time-consuming, resource-intensive and greatly impact our community
- They are a major cost to the organization. Examples of costs in 2022 include:
  - \$55.5M Freedom Convoy
  - \$8.2M Canada Day
  - ⋟ \$4.4M Rolling Thunder
  - > \$0.6M Panda Game

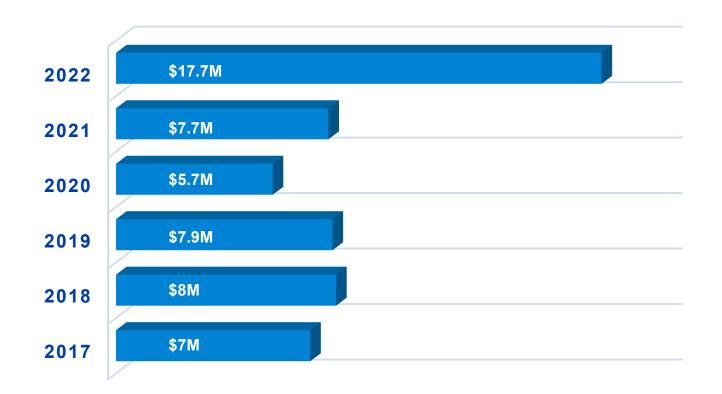




#### ANNUAL GROWTH 2012-2022

Year	Growth
2022	0
2021	30
2020	30
2019	30
2018	25
2017	25
2016	25
2015	0
2014	0
2013	0
2012	0

#### **OVERTIME COSTS 2017-2022**



#### 2023 BUDGET HIGHLIGHTS





## **2023 Budget Highlights**



- 2023 DRAFT Budget aligns with the Board's Directions:
  - Hiring of 25 additional members with a focus on outreach recruitment
  - Public events and demonstrations strategies
  - Delivery on FSP commitments including the South Facility
  - Advances
    - $\checkmark\,$  Equity, diversity and inclusion
    - ✓ Wellness of members
    - ✓ Modernization of OPS
- Aligns with community feedback
  - Advances neighbourhood policing
  - New approach to mental health calls
  - Increased investment in hate crime

#### **2023 Budget Highlights**



#### 2023 Draft Operating Budget



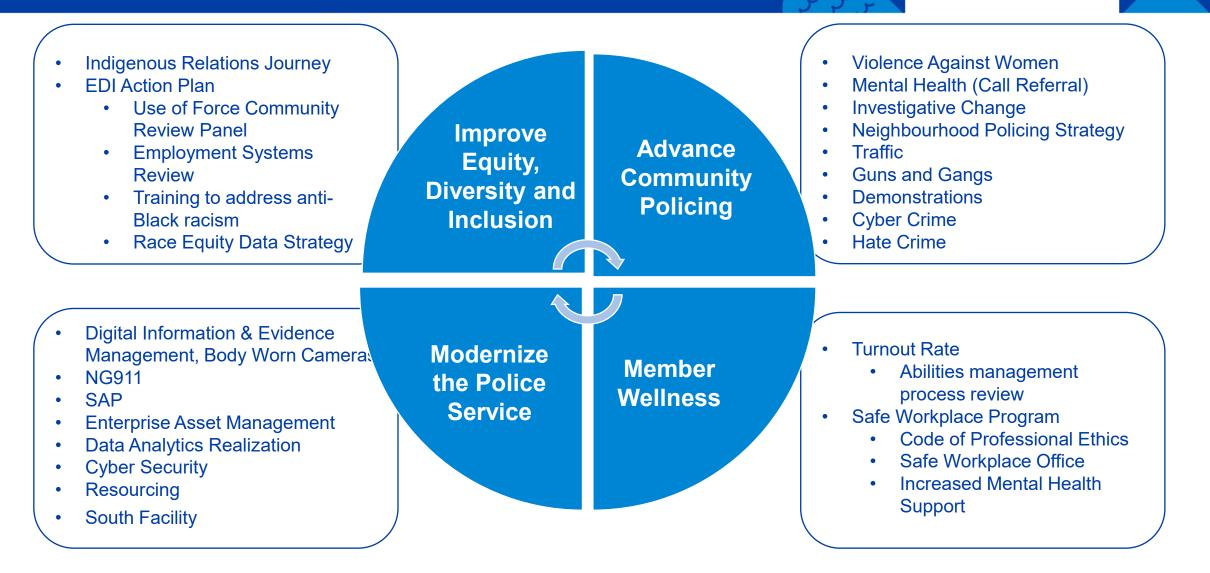
#### PRIORITIES AND INVESTMENTS





#### **Priorities and Investments**

## POLICE



### BUDGET PROPOSAL





#### **2023 Budget Proposal**



	2023 Draft Budget
Budget increase	\$15.2 M
Net Operating Budget	\$359 M
Assessment Growth – 2.2%	\$7.0 M
Police Tax Rate increase – 2.5%	\$8.2 M
Estimated tax increase on average urban household	\$17
Estimated 2023 Police Costs for average urban household	\$680

#### **2023 Draft Operating Budget**



Budget Changes	(\$M)
Maintain services	\$ 12.3
Inflation & Negotiated Contract Settlements	
■ WSIB, CPP & OMERS	
FTE Growth	3.4
25 additional resources (20 sworn and 5 civilian)	
New Services	0.6
<ul> <li>Strategic Priorities</li> </ul>	0.0
Efficiencies	(0.5)
User fees and revenues	<u>(0.6)</u>
Budget increase	\$ 15.2
Funded by:	
Assessment Growth (2.2%)	\$ 7.0
Police Tax Rate increase (\$)	\$ 8.2
Police Tax Rate increase (%)	 2.5%

#### **2023 Draft Operating Budget**



## **Police Tax Levy Increase** 2.5%

Gross Operating Budget	\$401.2M
Recovery Allocations	(\$4.6M)
Gross Operating Budget (less recovery allocations)	\$396.6M
Revenue	(\$37.6M)
Net Operating Budget	\$359M

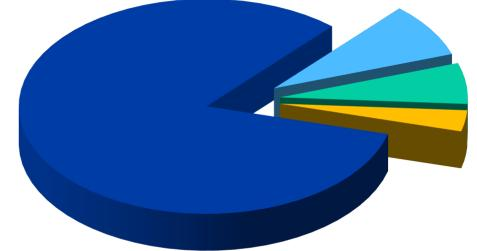
#### **Gross Budget Breakdown**:

Materials, Supplies & Services \$32.2 M - 8%

> **Capital Formation \$25.4 M - 6%**

**City costs** \$11.7 M - 3%

**Compensation \$331.9 M - 83%** 



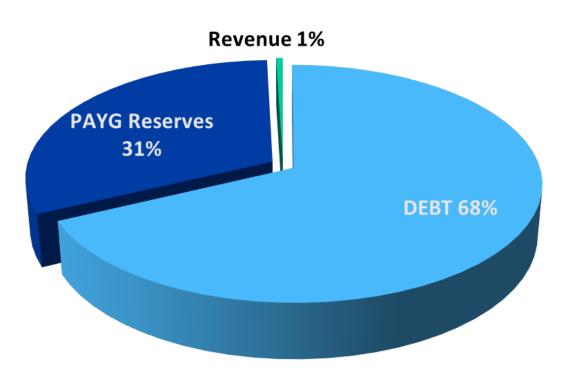
24

#### 2023 Capital Budget – \$60 M

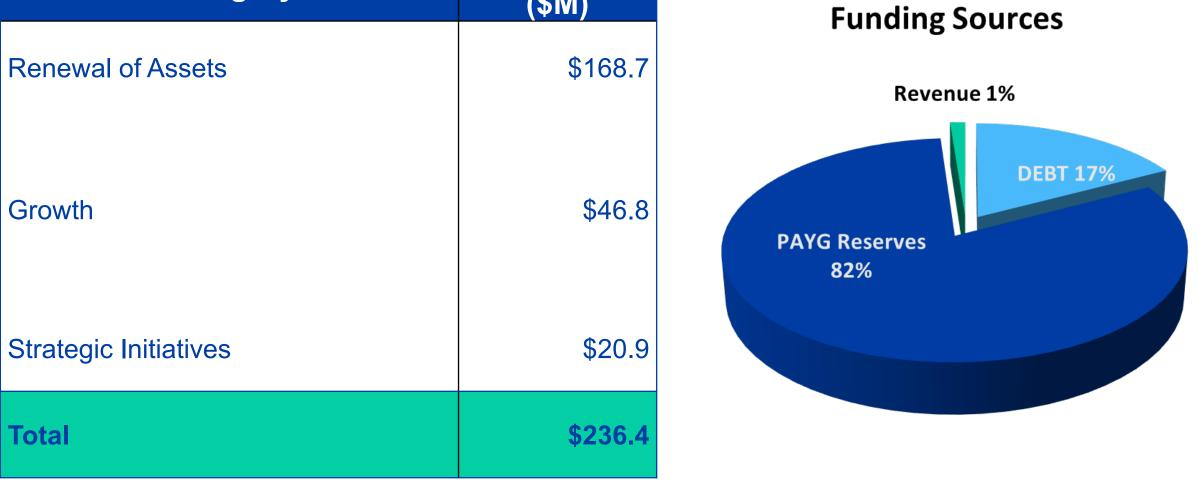


Capital Project	Total Cost (\$M)		
Renewal of Assets			
Fleet Program	\$	5.2	
Lifecycle of Assets		3.0	
IT Infrastructure		2.9	
IT Telecommunication		2.8	
Facility Lifecycle		2.5	
Subtotal	\$	16.4	
Strategic Initiatives			
South Facility	\$	40.8	
Growth		1.2	
Elgin Refit		1.2	
Facility & Security Initiatives		0.4	
Subtotal	\$	43.6	
Total	\$	60.0	

**Funding Sources** 



# 2023 to 2032 Capital Budget Image: Contract of the second sec

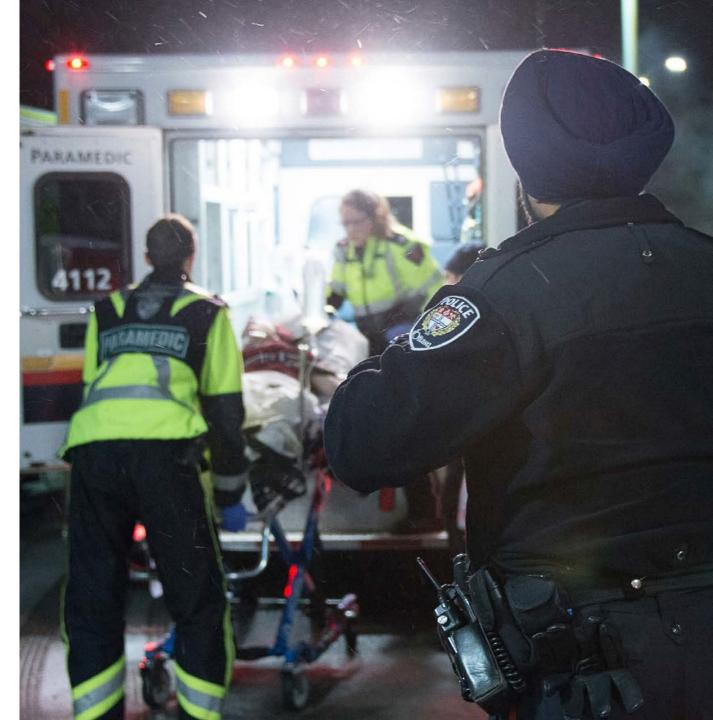


#### Forecast 2024-2026



Budget Changes (\$M)	Forecast 2024	Forecast 2025	Forecast 2026
Maintain services	\$ 11.7	\$ 12.9	\$ 12.2
FTE Growth	3.4	3.5	3.5
New Services	1.0	1.0	1.0
Efficiencies	(1.0)	(1.0)	(1.0)
User fees and revenues	<u>(0.1)</u>	<u>(0.1)</u>	<u>(0.1)</u>
Operating Budget Increase	\$ 15.0	\$ 16.3	\$ 15.6
Assessment Growth (1.5%)	\$5.0	\$5.2	\$5.5
Police Tax Rate increase (\$)	\$10.0	\$11.1	\$10.1
Police Tax Rate increase (%)	3.0%	3.2%	2.8%

#### COMMUNITY FEEDBACK AND BUDGET TIMETABLE





#### **Community Feedback**



- We have heard from our community members that they want to be engaged in our policing strategy.
- We welcome and value opportunities for collaborative discussions that provide meaningful feedback on the OPS 2023 Budget

Engagement	Date
OPS Draft Budget Feedback Survey - <u>https://www.ottawapolice.ca/en/who-</u> <u>we-are/budget.aspx</u>	February 1 - 20, 2023
City Councillor Budget Briefings	February 1 - 22, 2023
Outreach initiatives with Indigenous, racialized, marginalized community stakeholders and diverse community groups	February 1 - 20, 2023
Finance and Audit Committee	February 15, 2023

#### **2023 Budget Timetable**



Milestone	Date
OPS Board Finance & Audit Committee Meeting 2023 Budget Delegations	February 15, 2023
OPS Board Regular Meeting: Public Delegations Consideration and Approval of 2023 Budget	February 27, 2023
Community Feedback	February 1 – 22, 2023
City Council Review / Adoption of 2023 Budget	March 1, 2023



## **Thank You**

## **Questions?**



#### SERVICE DE POLICE D'OTTAWA OTTAWA POLICE SERVICE

*Un partenaire fiable de la sécurité communautaire A Trusted Partner in Community Safety* 

